JOURNEY TO RELAXATION.™



IT'S TIME TO STEP INTO YOUR FANTASY.

We believe in the power of warm water to comfort, relieve, and rejuvenate. That's why we focus our efforts on a clear mission: to make hot tub ownership affordable for anyone looking to introduce hydrotherapy into their life.

It all starts with making quality hot tubs that are easy to own and simple to install. When you own a Fantasy[®] spa, you join a community of happy hot tubbers who have made their fantasy a reality.



AFFORDABLE

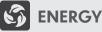
Our hot tubs are rotationally molded, a manufacturing process that involves less labor and material than an acrylic spa, resulting in a durable, unibody hot tub shell designed to look great and last for years.

FORTABLE

High on quality, low on weight, and designed to fit almost anywhere, our spas can easily be moved around your backyard or across town.

SIMPLY PLUG-IN

No need for additional plumbing or special wiring, Fantasy Spas plug in anywhere! Simply fill the hot tub with water, plug it in to a standard 115v outlet, and enjoy!




ENERGY EFFICIENT

With an internal heater, full foam insulation, and locking thermal cover, our hot tubs keep the water hot and ready for your next soak. They also conform to the strict guidelines set forth by the California Energy Commission (CEC), so you can rest easy knowing your hot tub is operating efficiently.



EASY WATER CARE

Fantasy spas come ready for the FROG® sanitizing system. Prefilled cartridges automatically release sanifizer and minerals to keep water soft, clean, and clear with less effort. It self-regulates based on the water's sanifization needs, maintaining a consistent level of protection.



HOT TUBBING IS AS EASY AS 1-2-3!

- 1. Fill it up.
- 2. Plug it in.
- 3. Enjoy!

Entice Premier' shown in Arctic White

PREMIER SERIES

DREAM BIGGER THAN YOU THOUGHT POSSIBLE

Make your hot tubbing fantasy a reality by adding subtle touches of elegance and sophistication with the Fantasy Spas[®] Premier Series.

Featuring contoured pillows*, exterior LED lights*, and a beautiful, synthetic wood cabinet, the Premier Series delivers everything you expect, plus a little more.

With perfectly placed jets, Simply Plug-in technology, and energy saving eco-modes accessible from the digital control panel, the Premier Series invites you to dream big and take your hot tubbing experience to the next level.

FEATURING:

- · Sleek, synthetic wood cabinet
- Exterior multi-color LED lights*
- Contoured pillows*
- Simply Plug-in technology
- · Durable rotomolded shell
- Energy-saving programmable modes

- Perfectly placed jets
- Serene waterfall*
- Intuitive digital control panel
- WeatherPro[™] thermal locking cover
- FROG[®] cartridge ready





*Splendor Premier offered in Coastal Gray or Espresso siding only. Does not include exterior lighting, waterfall, and pillows.

CONTOURED PILLOWS

EXTERIOR LED LIGHTS

SYNTHETIC WOOD SIDING

Enamor[®] Premier shown with Sand shell and Brown cabinet

Fantasy Spas Brochure

SPORT SERIES

IT'S YOUR FANTASY, YOU CHOOSE

Treat yourself to mini-vacations right outside your back door.

Turn your backyard into an outdoor retreat, nestled amongst the pines in the crisp mountain air, or an all-inclusive beach vacation, or a far away city. It's your Fantasy, you choose.

Indulge in all the benefits of hydrotherapy when you make this dream a reality with your own Fantasy Spas hot tub.

FEATURING:

- Simply Plug-in technology
- · Durable rotomolded shell
- Energy-saving programmable modes
- Perfectly placed jets
- · Underwater multi-color LED light
- · Serene waterfall (available on most models)
- · WeatherPro[™] thermal locking cover
- Intuitive digital control panel
- FROG[®] cartridge ready















ASPIRE[®]

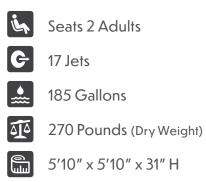
- Seats 2 Adults
- 10 Jets
- 125 Gallons
- 250 Pounds (Dry Weight)
- 6′ x 3′11″ x 29″ H

ENAMOR[®]

- Seats 4 Adults
- 20 Jets
- 260 Gallons
- 325 Pounds (Dry Weight)
- 6′9″ x 5′3″ x 33″ H

EMBRACE[®]





ENTICE[®]













300 Gallons



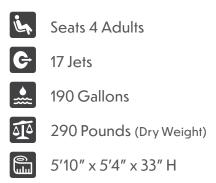


7′2″ x 6′5″ x 33″ H

DRIFT[®]







COLOR OPTIONS:





ACCESSORIES

THE COOL STEP[™]

Truly the coolest step available! It has an insulated top step and lid to keep drinks cold for days while you enjoy your spa. Don't need a cooler? You can also store towels, water toys, chemicals, and more in this spacious step.



Shown in Taupe

Outer Dimensions: 28" L x 32" W x 15" H **Cooler Dimensions:** 9" L x 24" W x 14" H Weight: 31 lbs. Materials: Resin Insulation: Full foam insulation of the top step and lid

Colors: Sand, Taupe

Pairs With: Premier Series: Enamor[®], Entice[®]: Sport Series: Aspire[®], Drift[®], Embrace[®], Enamor[®], Entice[®]



Shown in Sand



Shown in Taupe



Shown in Charcoal

STRAIGHT STEP

Dimensions: 25" L x 30" W x 15" H Weight: 15 lbs. Materials: Resin

Colors: Sand, Taupe

Pairs With: Premier Series: Enamor[®], Entice[®]; Sport Series: Aspire[®], Drift[®], Embrace[®], Enamor[®], Entice[®]

CURVED STEP

Dimensions: 27" L x 30" W x 15" H Weight: 16 lbs. Materials: Resin Colors: Sand, Taupe

Pairs With: Sport Series: Drift[®] Premier Series: Splendor®

SNAP STEP

Dimensions: 22'' L x 31'' W x 16'' H Weight: 13 lbs. Materials: Polymer Colors: Brown, Charcoal Pairs with: Premier Series: Enamor[®], Entice[®], Splendor[®]

COVER LIFTER

wear and tear.

18" clearance recommended.



Enamor[®] shown with Taupe shell and RX cover lifter



Open and close your hot tub with ease by using a lifter that protects your cover from unnecessary



Entice[®] Premier shown with Taupe shell, Charcoal cabinet, and Low Mount cover lifter

WATER CARE

CLEAR WATER MADE SIMPLE

Spend more time soaking in crystal clear water with proper water maintenance.

Fantasy spas come ready for the FROG[®] Sanitizing System^{*}. Prefilled cartridges automatically release sanitizer and minerals to keep water soft, clean, and clear with less effort.

*FROG[®] @ease[®] products are only available in the U.S. For Canada, FROG[®] Serene[®] Bromine is available.

The optional **Ozone System** mixes concentrated ozone bubbles into the water to neutralize contaminants such as lotions, detergents, and organic waste.

Filters are essential to maintaining clean water and ensuring proper performance of your hot tub. Change out your filters every 3 months** for maximum hot tub performance.

**Varies based on usage.

WI-FIKIT

EVERYTHING YOU NEED AT YOUR FINGERTIPS

The Gecko in.Touch 2 Wi-Fi Kit makes it easy for you to control your spa anywhere at any time, all from your phone or tablet. With the touch of a button, you can set the ideal water temperature, turn jets and lights on or off, monitor your water care, and track energy savings.

It's the perfect way to make sure your spa is ready for you anytime you want to soak. The Wi-Fi kit is compatible with iOS, Android, and voice-assisted devices like Amazon Alexa and Google Home.

Smart phone not included.









FROG[®] @ease[®] Sanitizing System



Filters

	ASPIRE [®]	EMBRACE®	DRIFT®	ENAMOR [®]	ENAMOR® <i>PREMIER</i>
Seating Capacity	2 Adults	2 Adults	4 Adults	4 Adults	4 Adults
Dimensions	6' x 3'11" x 29" / 183 x 119 x 74 cm	5'10" x 5'10" x 31" / 178 x 178 x 79 cm	5′10″ x 5′4″ x 33″ 178 x 163 x 84 cm	6′9″ x 5′3″ x 33″ / 206 x 160 x 84 cm	6'9" x 5'3" x 33" / 206 x 160 x 84 cm
Water Capacity	125 gallons / 473 liters	185 gallons / 700 liters	190 gallons / 719 liters	260 gallons / 984 liters	260 gallons / 984 liters
Dry Weight	250 lbs / 113 kg	270 lbs / 122 kg	290 lbs / 132 kg	325 lbs / 147 kg	365 lbs / 166 kg
Shape / Configuration	Rectangular / Lounge	Triangular / Non-lounge	Rectangular / Non-lounge	Rectangular / Non-lounge	Rectangular / Non-lounge
Shell Type	Rotomolded	Rotomolded	Rotomolded	Rotomolded	Rotomolded
Shell Color Options	Sand, Taupe	Sand, Taupe	Sand, Taupe	Sand, Taupe	Arctic White, Sand, Taupe
Cabinet Options	N/A	N/A	N/A	N/A	Brown, Charcoal
Jet Count	10 jets	17 jets	17 jets	20 jets	20 jets
Water Feature	N/A	Waterfall	Waterfall	Waterfall	Waterfall
Lighting	Multi-color LED light	Multi-color LED light	Multi-color LED light	Multi-color LED light	Interior Multi-color LED light Exterior Multi-color LED light
Control System	Gecko Control System	Gecko Control System	Gecko Control System	Gecko Control System	Gecko Control System
Electrical Configuration	115v Plug-N-Play includes GFCI power cord / 230v convertible*	115v Plug-N-Play includes GFCI power cord / 230v convertible*	115v Plug-N-Play includes GFCI power cord / 230v convertible*	115v Plug-N-Play includes GFCI power cord / 230v convertible*	115v Plug-N-Play includes GFCI power cord / 230v convertible*
Heater	1KW (115v) / 4KW (230v)	1KW (115v) / 4KW (230v)	1KW (110v) / 4KW (230v)	1KW (115v) / 4KW (230v)	1KW (115v) / 4KW (230v)
Pump	1.5 HP Two-Speed				
Ozone System (Optional)	Ozone Ready**				
Water Care System	FROG [®] cartridge ready				
Filter Size	25 sq. ft.	50 sq. ft.	50 sq. ft.	50 sq. ft.	50 sq. ft.
Energy Efficiency	Certified to the APSP 14 National Standard and the California Energy Commission (CEC) in accordance with California law	Certified to the APSP 14 National Standard and the California Energy Commission (CEC) in accordance with California law	Certified to the APSP 14 National Standard and the California Energy Commission (CEC) in accordance with California law	Certified to the APSP 14 National Standard and the California Energy Commission (CEC) in accordance with California law	Certified to the APSP 14 National Standard and the California Energy Commission (CEC) in accordance with California law
WeatherPro [™] Cover	2.5" to 4.0" tapered, 11b. density foam core	2.5" to 4.0" tapered, 11b. density foam core	2.5" to 4.0" tapered, 1lb. density foam core	2.5" to 4.0" tapered, 11b. density foam core	2.5" to 4.0" tapered, 11b. density foam core
Cover Color	Black	Black	Black	Black	Black
Accessories	<i>Optional:</i> Cover Lifter; Straight Step Cool Step [™] ; Wi-Fi Kit	<i>Optional:</i> Cover Lifter; Straight Step Cool Step [™] ; Wi-Fi Kit	<i>Optional:</i> Cover Lifter; Curved Step, Snap Step; Wi-Fi Kit	Built-In Ice Bucket; <i>Optional:</i> Cover Lifter; Straight Step, Cool Step [™] ; Wi-Fi Kit	Built-In Ice Bucket; Optional: Cover Lifter; Straight Step, Snap Step, Cool Step''; Wi-f Kit
Warranty	5-Year Structure; 5-Year Shell/Surface; 1-Year Equipment & Labor; 1-Year No Leak Plumbing & Labor	5-Year Structure; 5-Year Shell/Surface; 1-Year Equipment & Labor; 1-Year No Leak Plumbing & Labor	5-Year Structure; 5-Year Shell/Surface; 1-Year Equipment & Labor; 1-Year No Leak Plumbing & Labor	5-Year Structure; 5-Year Shell/Surface; 1-Year Equipment & Labor; 1-Year No Leak Plumbing & Labor	5-Year Structure; 5-Year Shell/Surface; 2-Year Synthetic Wood Cabinet; 1-Year Equipment & Labor; 1-Year No Leak Plumbing & Labor

Water Capacity Dry Weight Shape / Configuration Shell Type Shell Color Options Cabinet Options Jet Count Water Feature Lighting Control System Electrical Configuration Heater Pump Ozone System (Optional) Water Care System Filter Size Energy Efficiency WeatherPro[™] Cover

Cover Color Accessories

Warranty

All Spas can be converted to 230 volts. *GFCI protected sub-panel required in 230v mode. **Can be installed at time of purchase.

	ENTICE [®]	ENTICE [®] <i>PREMIER</i>	SPLENDOR [®] <i>PREMIER</i>	
	5 Adults	5 Adults	5 Adults	
	7'2" x 6'5" x 33" / 218 x 196 x 84 cm	7'2" x 6'5" x 33" / 218 x 196 x 84 cm	6′6″ R x 33″ / 198 cm R x 84 cm	
	300 gallons / 1,136 liters	300 gallons / 1,136 liters	265 gallons / 1,003 liters	
	400 lbs / 181 kg	445 lbs / 202 kg	360 lbs / 163 kg	
	Rectangular / Lounge	Rectangular / Lounge	Round	
	Rotomolded	Rotomolded	Rotomolded	
	Sand, Taupe	Arctic White, Sand, Taupe	Arctic White, Sand, Taupe	
	N/A	Brown, Charcoal	Espresso, Coastal Gray	
	27 jets	27 jets	22 jets	
	Waterfall	Waterfall	Whirlpool Jet	
	Multi-color LED light	Interior Multi-color LED light Exterior Multi-color LED light	Multi-color LED light	
	Gecko Control System	Gecko Control System	Gecko Control System	
	110v Plug-N-Play includes GFCI power cord / 230v convertible*	110v Plug-N-Play includes GFCI power cord / 230v convertible*	115v Plug-N-Play includes GFCl power cord / 230v convertible*	
	1KW (115v) / 4KW (230v)	1KW (115v) / 4KW (230v)	1KW (115v) / 4KW (230v)	1
	1.5 HP Two-Speed	1.5 HP Two-Speed	1.5 HP Two-Speed	
	Ozone Ready**	Ozone Ready**	Ozone Included	
	FROG [®] cartridge ready	FROG [®] cartridge ready	FROG [®] cartridge ready	
	50 sq. ft.	50 sq. ft.	50 sq. ft.	-
	Certified to the APSP 14 National Standard and the California Energy Commission (CEC) in accordance with California law	Certified to the APSP 14 National Standard and the California Energy Commission (CEC) in accordance with California law	Certified to California Energy Commission (CEC) and APSP 14 energy efficiency standards for portable spas	6.1
	2.5" to 4.0" tapered, 1lb. density foam core	2.5" to 4.0" tapered, 1lb. density foam core	2.5" to 4.0" tapered, 11b. density foam core	
	Black	Black	Black	
Built-In Ice Bucket; <i>Optional:</i> Cover Lifter; Straight Step, Cool Step [™] ; Wi-Fi Kit		Built-In Ice Bucket; <i>Optional:</i> Cover Lifter; Straight Step, Snap Step, Cool Step [™] ; Wi-Fi Kit	Optional: Curved Step, Snap Step; RX Cover Lifter; Wi-Fi Kit	
	5-Year Structure; 5-Year Shell/Surface; 1-Year Equipment & Labor; 1-Year No Leak Plumbing & Labor	5-Year Structure; 5-Year Shell/Surface; 2-Year Synthetic Wood Cabinet; 1-Year Equipment & Labor; 1-Year No Leak Plumbing & Labor	5-Year Structure; 5-Year Shell/Surface; 2-Year Synthetic Wood Cabinet; 1-Year Equipment & Labor; 1-Year No Leak Plumbing & Labor	「「「「「「「」」

"We love our Entice. It is big enough for us and our kids. It is very durable and efficient, easy to clean and drain. It is the perfect size and we love it!"



BUILDING QUALITY SPAS SINCE 1977.

Over 1.5 million hot tubs and counting.

A hot tub is so much more than just warm water and jets. It's a great way to spend time together, unwind, and relieve tension. Let us help you escape from the aches and pains of the day-to-day grind.

Choosing a Fantasy[®] spa comes with the peace of mind that you are purchasing from Watkins Wellness, global hot tub leader with over 1.5 million hot tubs built. The unmatched experience of Watkins Wellness means unsurpassed quality and workmanship, along with long-term reliability for you and your family.

Watkins Wellness is part of Masco Corporation, a Fortune 500 company whose family of quality home products includes Delta[®] faucets, Behr[®] paint, and KraftMaid[®] cabinets.



0

fantasy-spas.com facebook.com/fantasyspas instagram.com/fantasyspas





© 2025 Watkins Wellness. 1280 Park Center Drive, Vista, California 92081. Specifications, colors and surface materials are subject to change without notice. Not all features are available on all products. Printed in USA. Fantasy, Journey to Relaxation, Aspire, Drift, Embrace, Enamor, Splendor, Entice and WeatherPro are trademarks of Watkins Manufacturing Corporation. All 230v models must be installed by a licensed electrician in accordance with local codes. FROG® is a registered trademark of King Technology.